

This factsheet is as at 31 January 2024 unless otherwise specified.

Xtrackers MSCI World Utilities UCITS ETF 1C

a sub fund of Xtrackers (IE) Plo

- Direct investment in Global Equities
- Provides diversified Provides diversified exposure to global developed market equities that are constituent members of the MSCI World Index and part of the
- Sector Specific Exposure

Fund information	
ISIN	IE00BM67HQ30
Share class currency	USD
Fund Currency	USD
Fund launch date	16 March 2016 (Launch date of merged sub-fund: 22 November 2010)
Domicile	Ireland
Portfolio Methodology	Direct Replication
Sub-Portfolio Manager	DWS Investments UK Ltd
Investment Manager	DWS Investment GmbH
Custodian	State Street Custodial Services (Ireland) Limited
All-in fee ¹	0.25% p.a.
Income treatment	Capitalising
NAV per Share	USD 30.63
Total Fund Assets	USD 180.99 Million
Total Shares Outstanding	5.91 Million

Annual security lending return²

Reporting Fund

0.0115%

Reference Index key features

The MSCI World Utilities TRN Index aims to reflect the performance of the following

- Large and mid-cap companies from global developed markets part of the Utilities sector as classified by GICS
- Weighted by free-float adjusted market capitalisation
- Reviewed on a quarterly basis

Additional information on the index, selection and weighting methodology is available at www.msci.com

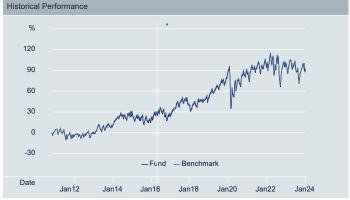
Key Risks

- -The value of your investment may go down as well as up and past performance does not predict future returns. Investor capital may be at risk up to a total loss.
- The Fund is exposed to the currency markets which may be highly volatile. Large price swings can occur in such markets within very short periods and may result in your investment suffering a loss.
- The value of an investment in shares will depend on a number of factors including, but not limited to, market and economic conditions, sector, geographical region and political events.
- The Fund has a focus on a single or narrow range of industry, sector or types of companies and performance may not reflect a rise in broader markets.

Listing and trading information			
Exchange	Bloomberg Ticker	Reuters RIC	Trading Currency
London Stock Exchange	XDWU LN	XDWU.L	USD
London Stock Exchange	XWUS LN	XWUS.L	GBP
SIX Swiss Exchange	XDWU SW	XDWU.S	CHF
Xetra	XDWU GY	XDWU.DE	EUR
Italian Stock Exchange	XDWU IM	XDWU.MI	EUR

Cumulative performance figures						
	1 Month	3 Months	6 Months	1 Year	3 Years	Annualised Volatility
Share Class	-3.23%	6.40%	-4.50%	-2.87%	3.44%	16.14%
Index	-3.25%	6.33%	-4.59%	-3.16%	2.67%	15.91%
Tracking Difference	0.02%	0.08%	0.10%	0.29%	0.77%	-
Tracking Error	0.12%	0.08%	0.06%	0.09%	0.09%	-

Calendar year performance figures						
	2019	2020	2021	2022	2023	YTD
Share Class	23.20%	4.88%	10.07%	-4.46%	0.57%	-3.23%
Index	23.02%	4.76%	9.84%	-4.66%	0.28%	-3.25%
Tracking Difference	0.17%	0.12%	0.23%	0.20%	0.30%	0.02%
Tracking Error	0.10%	0.05%	0.07%	0.10%	0.08%	0.12%



Source: DWS. Index Provider

*Restructuring event(s): On 09 May 2016 db x-trackers MSCI World Utilities Index UCITS ETF merged into db x-trackers MSCI World Utilities Index UCITS ETF (DR). Fund performance prior to 09 May 2016 relates to db x-trackers MSCI World Utilities Index UCITS ETF. Tracking Error and Tracking Difference calculations are reset on the merger date.

Rolling performance figures											
	1/14 - 1/15	1/15 - 1/16	1/16 - 1/17	1/17 - 1/18	1/18 - 1/19	1/19 - 1/20	1/20 - 1/21	1/21 - 1/22	1/22 - 1/23	1/23 - 1/24	Since launch
Share Class	15.95%	-6.48%	5.03%	11.89%	8.45%	23.39%	-1.79%	7.76%	-1.18%	-2.87%	5.03%
Index	-	-	-	11.74%	8.26%	23.21%	-1.91%	7.52%	-1.39%	-3.16%	-
Tracking Difference	-	-	-	0.15%	0.19%	0.17%	0.12%	0.24%	0.21%	0.29%	-
Tracking Error	-	-	-	0.06%	0.06%	0.10%	0.05%	0.11%	0.07%	0.09%	-

Past performance does not predict future returns.

<sup>Please see additional information / Glossary.
Based on annual revenue from securities lending divided by average fund AuM over the past year or since the fund started securities lending (files than one year ago)</sup>



This factsheet is as at 31 January 2024 unless otherwise specified.

Top 10 ETF constituents		
Issuer	ISIN	Weight
NEXTERA ENERGY ORD	US65339F1012	7.92%
SOUTHERN	US8425871071	4.99%
IBERDROLA SA	ES0144580Y14	4.90%
DUKE ENERGY CORP	US26441C2044	4.86%
ENEL GLOBAL TRADING ORD	IT0003128367	3.69%
NATIONAL GRID ORD	GB00BDR05C01	3.26%
SEMPRA	US8168511090	2.96%
AMERICAN ELECTRIC POWER ORD	US0255371017	2.65%
CONSTELLATION ENERGY CORP ORD	US21037T1097	2.58%
DOMINION ENERGY ORD	US25746U1097	2.52%

ETF Fundamentals	
ETF PE Ratio (Forward)	14.87
ETF PE Ratio (Trailing)	14.96
Number of Securities in the Fund	80

Source: DWS

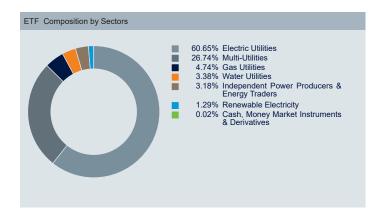
Index information	
Index Name	MSCI World Utilities TRN Index
Index Provider	MSCI INC.
Bloomberg Symbol	NDWUUTI
Index Type	Total Return Net
Index Base Currency	USD
Index Rebalance Frequency	Quarterly

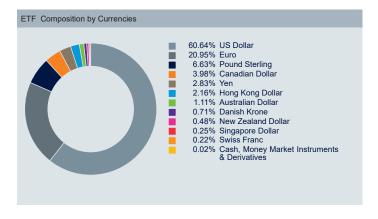
Source: Index Provider

MSCI World Utilities UCITS ETF

Source: DWS Figures may not always add up to 100.00% due to rounding







Further information on Xtrackers

DWS Investments UK Limited 21 Moorfields London EC2Y 9DB United Kingdom

Hotline: +44 (0)20 7547 1747 Website: www.Xtrackers.com E-Mail: Xtrackers@dws.com

Additional Information

A Glossary of Terms is available at Xtrackers.com.

ETF performance is shown on NAV basis, net of fees and index replication costs. Index performance is calculated on a total return basis. Volatility is calculated since launch of the share class.

This document is intended for information purposes only and does not create any legally binding obligations on the part of DWS Group GmbH & Co. KGaA and/or its affiliates (DWS)

This document has been prepared without consideration of the investment needs, objectives or financial circumstances of any investor. Without limitation, this document does not constitute an offer, an invitation to offer or a recommendation to enter into any transaction.

offer, an invitation to offer of a recommendation to effer into any darisaction.

Before making an investment decision, investors need to consider, with or without the assistance of an investment adviser, whether the investments and strategies described or provided by DWS are appropriate in light of their particular investment needs, objectives and financial circumstances.

Information in this document has been obtained or derived from sources believed to be reliable and current. However, accuracy or completeness of the sources cannot be guaranteed.

Information in this document has been obtained or derived from sources believed to be reliable and current. However, accuracy or completeness of the sources cannot be guaranteed. This document is not directed to, or intended for distribution to or use by, any person or entity who is a citizen or resident of or located in any locality, state, country or other jurisdiction, including the United States, where such distribution, publication, availability or use would be contrary to law or regulation or which would subject DWS to any registration or licensing requirement within such jurisdiction. Persons into whose possession this document may come are required to inform themselves of, and to observe, such restrictions. Xtrackers (IE) plc is an undertaking for collective investment in transferable securities (UCITS) in accordance with the applicable laws and regulations and set up as open-ended investment company with variable capital and segregated liability amongst its respective compartments. Investors must buy and must usually sell shares in Xtrackers UCITS ETFs on a secondary market with the assistance of an intermediary (e.g. a stockbroker) and may incur fees for doing so. In addition, investors may pay more than the current net asset value when buying shares and may receive less than the current net asset value when selling them. Before making any investment decision, investors should refer to the Risk Factors in the Prospectus and Key Investor Information Document.

Tax treatment of the Xtrackers UCITS ETFs depends on the individual circumstances of each investor.

Xtrackers (IE) plc is incorporated in Ireland with registered number 393802 and has its registered office at 78 Sir John Rogerson's Quay, Dublin 2, Ireland. DWS Investment S.A. acts as the management company of Xtrackers (IE) plc. The investment Company may decide to terminate the arrangements made for the marketing of this fund Any investment decision in relation to a fund should be based solely on the latest version of the prospectus, the audite

© DWS Investments UK Limited, 2024. Authorised and regulated by the Financial Conduct Authority

Index Disclaimer

The funds or securities referred to herein are not sponsored, endorsed, or promoted by MSCI, and MSCI bears no liability with respect to any such funds or securities or any index on which such funds or securities are based. The Prospectus of Xtrackers MSCI World Utilities UCITS ETF contains a more detailed description of the limited relationship MSCI has with Xtrackers and any related